Introduction

This report presents the basic trends in domestic travel by Georgian residents for the period of 2022. Figures include the results of a household survey conducted by the National Statistic Office of Georgia.

Domestic travel concerns residents of Georgia travelling within the country for a given period, and involves people spending money on activities and accommodation outside of their normal routine and contributing to local economies (Box 1).

The main areas of interest in this report include trips for leisure, business, visiting friends and relatives (VFR) purposes, expenditure during the trip, and other variables.

Significance of domestic travel

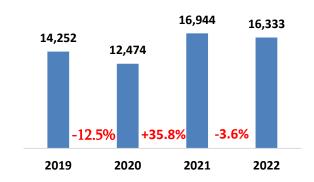
Domestic tourism generates significant economic activity and employment in the world, including in Georgia.

Domestic travel spending generated 71.2% of direct Travel & Tourism GDP in 2018, compared with 28.8% for visitor exports (i.e. foreign visitor spending or international tourism receipts)¹.

How many domestic trips do Georgians take?

Georgians took a total of 16.3 million domestic trips in 2022, representing –3.6% lower rate than last year (Figure 1).

Figure 1: Domestic visits 2019-2022 (in thousands)



There was a difference in the number of domestic visits carried out by region. Residents of Tbilisi travelled the most, undertaking 37% of domestic visits (Figure 2).

Box 1: Methodology To Measure Domestic Visits

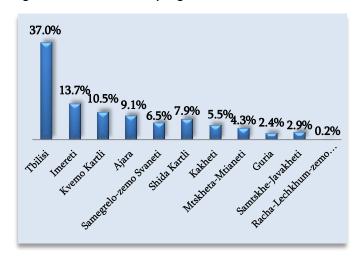
In the context of tourism statistics, two simultaneous methods are used for the classification of a domestic visit: location and regularity. The location method takes into consideration the municipal structure of the country. To define the usual environment, it is crucial whether the domestic traveler made a visit outside of his/her municipality. The second method defines the specific frequency of visits that are considered regular. If a Georgian domestic traveler visits another municipality less than once every two weeks, this is not considered regular and is therefore classified as a domestic visit.

1

¹ See World Travel &Tourism Council (2018):"The Economic Impact of Travel & Tourism 2018".

DOMESTIC TRAVEL BY GEORGIAN RESIDENTS Georgian National Tourism Administration

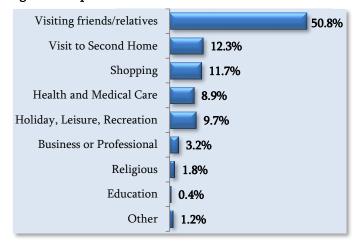
Figure 2: Domestic visits by region



What are the main purposes of domestic trips?

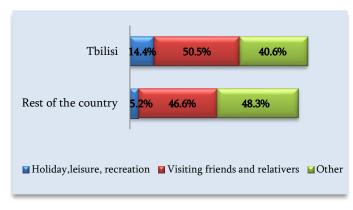
The majority of domestic visits were carried out for VFR (50.8%), followed by 12.3% of trips for second home, 11.7% were carried out for shopping, while 9.7% for health and medical care (Figure 3).

Figure 3: Purpose of visit



There are differences in the distribution of purpose of visit between the residents of Tbilisi and the rest of the country. 50.5% of visits from Tbilisi were made to visit friends and relatives, 27.5% carried out for visit to second home, while 14.4% was for holiday, leisure or recreation purposes (Figure 4).

Figure 4: Purpose of visit by place of residence



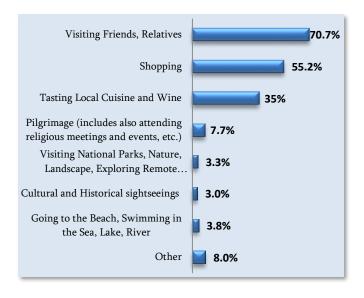


DOMESTIC TRAVEL BY GEORGIAN RESIDENTS Georgian National Tourism Administration

What activities are popular among domestic visitors?

Domestic visitors participated in different activities while travelling in Georgia. Among the popular activities undertaken by visitors were: visiting friends and relatives (70.7%), shopping (55.2%) and tasting Georgian cuisine (40.4%) (Figure 5).

Figure 5: Popular Activities

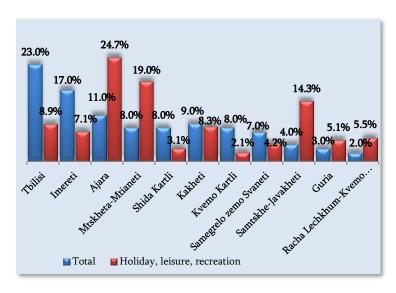


What regions do domestic travelers visit?

In the year of 2022, 23.3% of domestic trips were taken to Tbilisi, followed by 17% of trips to Imereti and 11.2% Ajara.

The most popular regions to visit for holiday, leisure and recreation purposes were the following: Ajara (22.5%), Mtskheta-Mtianeti (15.9%) and Samtskhe-Javakheti (15.6%) (Figure 6).

Figure 6: Most visited Regions





DOMESTIC TRAVEL BY GEORGIAN RESIDENTS Georgian National Tourism Administration

Most domestic trips were made to Tbilisi (23.3%), followed by Batumi 7.6% and Kutaisi 5.7% (Figure 7).

Figure 7: Most visited destinations

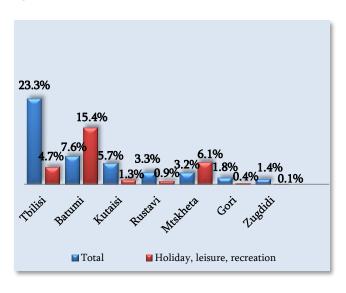


Table 1 : Duration of Stay

Place of residence	Average length of the trip
Tbilisi	1.5
Ajara	1.7
Guria	3.1
Imereti	1.9
Kakheti	1.9
Mtskheta - Mtianeti	0.8
Samegrelo – Upper Svaneti	2.3
Samtskhe - Javakheti	3.2
Kvemo Kartli	1.4
Shida Kartli Other	1.2 5.0

Average length of trips to visit second home was 3.4 nights, while rest, entertainment, recreation was 3.3 nights

How long do they travel?

In 2022, the total number of overnight stays was 30.6 mln, while the average trip length was 1.9 nights (Table 1).

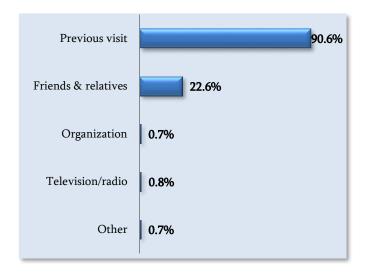


DOMESTIC TRAVEL BY GEORGIAN RESIDENTS Georgian National Tourism Administration

What kind of sources do domestic travelers use to find information?

Prior to undertaking a trip, domestic visitors used various sources to gather information about Georgia. 90.6% of visitors obtained information from their previous visit, while 22.6% - from their friends or relatives (Figure 8).

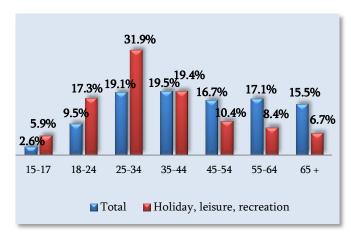
Figure 8: Information sources



What is the age and sex profile of domestic travelers?

The majority of Georgians taking a domestic trip were female 54.9%, while 45.1% were male. 19.1% of Georgians taking a domestic trip were 25-34 years old. This was followed by 19.5% ages 35 to 44 and 16.7% ages 45-54 (Figure 9).

Figure 9: By age group



What accommodation types do they use?

Domestic visitors preferred to stay at friend's or relative's homes (53.5% of total overnight stays). "Own house" took second place with 31.5% of total overnight stays, guest house and hostel took third place 4.8% and 4.1% hotel. For holiday visits specifically, 39.4% of total overnight stays included stays at own house, while 20% at friend's or relative's homes and 19.7% used hotel as a form of accommodation (Figure 10).



Figure 10: Accommodation (overnight stays)

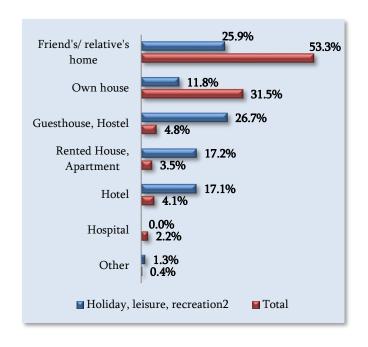


Table 2: Expenditures

Expenditure components	Total Expenditure GEL	Share of Total Expenditure
Shopping	967,083,217	32.5%
Food and Drinks	695,201,410	23.3%
Transportation	636,579,725	21.4%
Accommodation	170,487,663	5.7%
Cultural and Entertainment Service	32,609,593	1.1%
Other	477,329,537	16.0%

How much do domestic travelers spend?

6

Total expenditures made by domestic visitors during the estimated period of 2022 was 3 billion GEL and the average expenditure per visit was around GEL 182.4

Most expenditures were spend on shopping (more than 967million GEL, 32.5% of total expenses), followed by food and drinks (more than 695 million GEL, 23.3%), Transportation (21.4%) and Accommodation (over 170 million GEL, 5.7%) (Table 2).

How satisfied are domestic visitors?

53.3% of domestic visitors were satisfied with their trips, 31.3%-highly satisfied, while 1.6% did not answer the question. On a 5 point scale, average satisfaction of domestic visitors was estimated at the rate of 4.2.



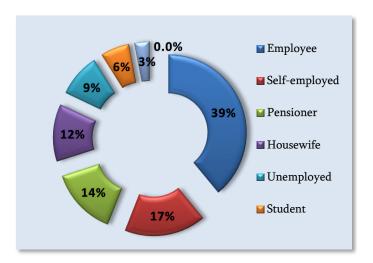


DOMESTIC TRAVEL BY GEORGIAN RESIDENTS Georgian National Tourism Administration

Who are the domestic travelers?

The majority of domestic trips were carried out by people currently employed (38.4%), followed by self-employed persons (17.2%) and pensioners (14.3%) (Figure 11).

Figure 11: Economic activity of domestic visitors



This report was prepared by the Research and Planning Department of Georgian National Tourism Administration.

Tel: +995 322 43 69 99 (18 20)

E-mail: infostatistics@gnta.ge

