

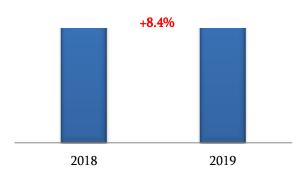
Introduction

This report presents the basic trends in domestic travel by Georgian residents for the period of 2019. Figures include the results of a household survey conducted by the National Statistic Office of Georgia.

Domestic travel concerns residents of Georgia travelling within the country for a given period, and involves people spending money on activities and accommodation outside of their normal routine and contributing to local economies (Box 1).

The main areas of interest in this report include trips for leisure, business, visiting friends and relatives (VFR) purposes, expenditure during the trip, and other variables.

Figure 1: Domestic visits 2018-2019 (in thousands)



There was a difference in the number of domestic visits carried out by region. Residents of Tbilisi travelled the most, undertaking 27.7% of domestic visits (Figure 1).

Box 1: Methodology To Measure Domestic Visits

In the context of tourism statistics, two simultaneous methods are used for the classification of a domestic visit: location and regularity. The location method takes into consideration the municipal structure of the country. To define the usual environment, it is crucial whether the domestic traveler made a visit outside of his/her municipality. The second method defines the specific frequency of visits that are considered regular. If a Georgian domestic traveler visits another municipality less than once every two weeks, this is not considered regular and is therefore classified as a domestic visit.

Significance of domestic travel

Domestic tourism generates significant economic activity and employment in the world, including in Georgia.

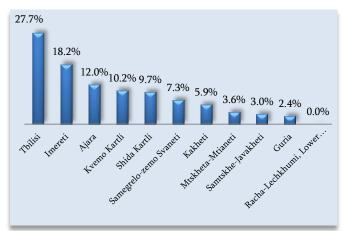
Domestic travel spending generated 71.2% of direct Travel & Tourism GDP in 2018, compared with 28.8% for visitor exports (i.e. foreign visitor spending or international tourism receipts)¹.

How many domestic trips do Georgians take?

Georgians took a total of 14.3 million domestic trips in 2019, representing 8.4% increase over last year (Figure 1).

¹See World Travel & Tourism Council (2018): "The Economic Impact of Travel & Tourism 2018".

Figure 2: Domestic visits by region



There are differences in the distribution of purpose of visit between the residents of Tbilisi and the rest of the country. 47.4% of visits from Tbilisi were made to visit friends and relatives, 26.6% carried out for visit to second home, while 17.1% was for holiday, leisure or recreation purposes. However, the same indicators for the rest of the country was 52.4% and 2.9% and 6.8%, respectively (Figure 4).

Figure 4: Purpose of visit by place of residence

What are the main purposes of domestic trips?

The majority of domestic visits were carried out for VFR (51%), followed by 12.3% of trips for shopping, 9.7% were carried out for leisure and recreation, while 9.5% for visit to Second Home (Figure 3).

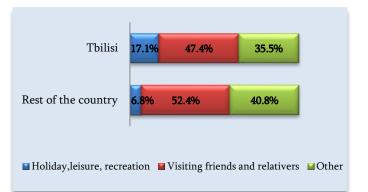
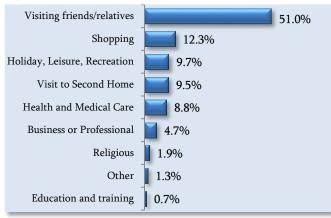


Figure 3: Purpose of visit







What activities are popular among domestic visitors?

Domestic visitors participated in different activities while travelling in Georgia. Among the popular activities undertaken by visitors were: visiting friends and relatives (66.6%), shopping (55.4%) and tasting Georgian cuisine (40%) (Figure 5).

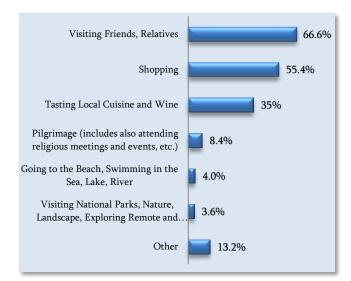
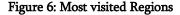
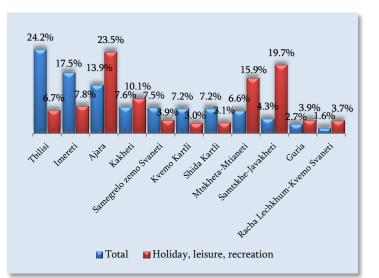


Figure 5: Popular Activities

What regions do domestic travelers visit?

In the year of 2019, 24.2% of domestic trips were taken to Tbilisi, followed by 17.5% of trips to Imereti and 13.9% Ajara. The most popular regions to visit for holiday, leisure and recreation purposes were the following: Mtskheta-Mtianeti (25.6%), Ajara (23.5%), Samtskhe-Javakheti (17.6%) and Kakheti (10.1%) (Figure 6).







Most domestic trips were made to Tbilisi (24.2%), followed by Batumi 9.8% and Kutaisi 7% (Figure 7).

Georgia

Figure 7: Most visited destinations

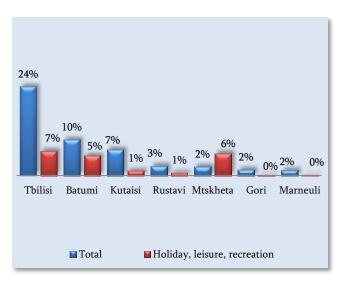


Table 1: Duration of Stay

Place of residence	Average length of the trip	
Tbilisi	3.4	
Samegrelo-Zemo Svaneti	1.9	
Kvemo Kartli	1.8	
Guria	1.7	
Imereti	1.6	
Kakheti	1.6	
Samtskhe-Javakheti	1.3	
Ajara	1.2	
Shida Kartli	0.8	
Mtskheta-Mtianeti	0.8	

Average length of trips to visit second home was 4.6 nights, while average length for holiday trips was 3.5 night.

How long do they travel?

In 2019, the total number of overnight stays was 28.1 mln, while the average trip length was 2 nights. 44.7% of domestic trips included at least one overnight stay (Table 1).



What kind of sources do domestic travelers use to find information?

Prior to undertaking a trip, domestic visitors used various sources to gather information about Georgia. 91.2% of visitors obtained information from their previous visit, while 27.7% - from their friends or relatives (Figure 8).

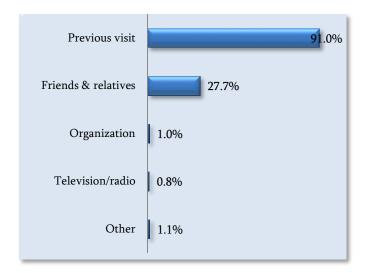
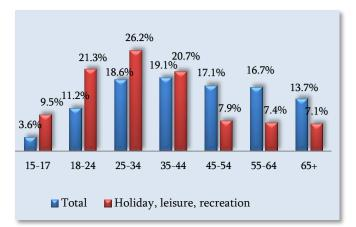


Figure 8: Information sources

What is the age and sex profile of domestic travelers?

The majority of Georgians taking a domestic trip were female (55.5%), while 44.5% were male. 19.1% of Georgians taking a domestic trip were 35-44 years old. This was followed by 18.6% ages 25 to 34 and 17.1% ages 45-54 (Figure 9).





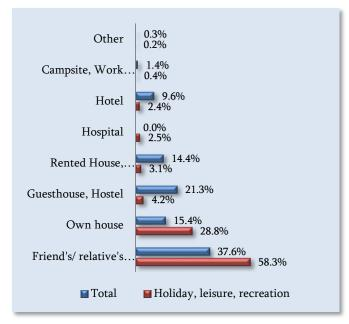
What accommodation types do they use?

Domestic visitors preferred to stay at friend's or relative's homes (58.3% of total overnight stays). "Own house" took second place with 28.8% of total overnight stays and hostel took third place (4.2%). For holiday visits specifically, 37.6% of total overnight stays included stays at friend's or relative's homes, while 21.3% used hostel as a form of accommodation (Figure 10).



Table 2: Expenditures

Figure 10: Accommodation (overnight stays)



Expenditure components	Total Expenditure GEL (x1000)	Share of Total Expenditure
Shopping	609,815	33.1%
Food and Drinks	451,137	24.5%
Transportation	335,886	18.2%
Other	333,244	18.1%
Accommodation	82,797	4.5%
Cultural and Entertainment Service	29,636	1.6%

How much do domestic travelers spend?

Total expenditures made by domestic visitors during the estimated period of 2019 was more then 1.8 billion GEL and the average expenditure per visit was around GEL 129.3.

Most expenditures were spend on shopping (more than 609 million GEL, 33.1% of total expenses), followed by food and drinks (more than 451 million GEL, 24.5%), Transportation (18.2%) and Accommodation (over 82 million GEL, 4.5%) (Table 2).

How satisfied are domestic visitors?

50.9% of domestic visitors were satisfied with their trips, 35.4%-highly satisfied, while 0.3% did not answer the question. On a 5 point scale, average satisfaction of domestic visitors was estimated at the rate of 4.2.



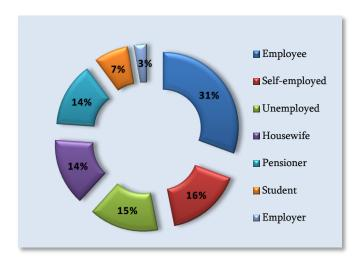
DOMESTIC TRAVEL BY GEORGIAN RESIDENTS Georgian National Tourism Administration

Who are the domestic travelers?

The majority of domestic trips were carried out by people currently employed (30.6%), followed by self-employed persons (16.2%) and unemployed (14.9%) (Figure 11).

Georgia

Figure 11: Economic activity of domestic visitors





This report was prepared by the Research and Planning Department of Georgian National Tourism Administration.

Tel: +995 322 43 69 99 (18 20)

E-mail: infostatistics@gnta.ge