Georgian National Tourism Administration

Georgia October – December 2018

### Introduction

This report presents basic characteristics of international travel to Georgia for the period of fourth quarter of 2018. The data is provided by National Statistics Office of Georgia.

The sphere of the main interest of the report includes trips for holiday, business, visiting friends and relatives (VFR) purposes, expenditure during the trip and other reasons.

### Significance of International Travel

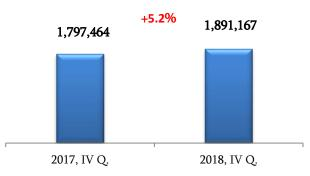
International travel generates significant economic activity and employment in the world. Its direct contribution to World GDP and employment in 2017 was US\$ 2.6 trillion and it supported 118 million jobs. Taking account of its combined direct, indirect and induced impacts, total economic contribution in 2017 was US\$ 8.3 trillion in GDP, 313 million in jobs; US\$ 882 billion in investment; and US\$ 1.5 trillion in exports. This total contribution represents 10.4% of World GDP in 2017, 1 in 10 jobs, 4.5% of total economy investment and 6.5% of world exports.<sup>1</sup>

### **International Traveler Trips**

un to

International traveler<sup>2</sup> trips in Georgia have been growing rapidly in recent years. In fourth quarter of 2018, they reached a record number of 1,891,167, representing an annual growth rate of 5.2%.

#### Figure 1: International Traveler Trips by years



In fourth quarter of 2018 the number of international visitor<sup>3</sup> trips to Georgia amounted to 1,556,241. The majority of trips conducted by international visitors (excluding nonresident citizens of Georgia), 79.3% (1,144,428), were from neighboring countries. Only 20.7% (411,813) were from other countries. Azerbaijan was the leader in terms of international visitor trips – 329,763 (+5%), while Russia occupied first place in terms of growth (+62,853).

<sup>3</sup> An international visitor is a traveler taking a trip to a main destination outside his/her usual environment, for less than a year, for any purpose (business, leisure or other personal purpose) other than to be employed by a resident entity in the country or place visited. The usual environment of an individual, a key concept in tourism, is defined as the geographical area within which an individual conducts his/her regular life routines. For defining the usual environment in Georgia, travelers conducting eight or more trips are excluded from the data.

<sup>&</sup>lt;sup>1</sup> Economic Impact of Travel and Tourism 2018. Annual Update. World Travel and Tourism Council

<sup>&</sup>lt;sup>2</sup> International traveler is someone who moves between different geographic locations for any purpose and any duration. It excludes foreign citizens who are Georgian residents and includes Georgian citizens who are foreign residents.

There was also a significant growth in the number of trips by Azerbaijan (+15,845), Israeli (+10,239) and Polish (+4,827) visitors. This growth was primarily the result of new direct flights, press trips and marketing campaigns administered by the Georgian National Tourism Administration.

### Table 1: International Visitor Trips Top 5 Countries

| Country       | 2017:<br>IV Q. | 2018:<br>IV Q. | Change % |
|---------------|----------------|----------------|----------|
| Azerbaijan    | 313,918        | 329,763        | +5%      |
| Armenia       | 331,686        | 312,810        | -5.7%    |
| Russia        | 232,198        | 295,051        | +27.1%   |
| Turkey        | 246,408        | 206,804        | -16.1%   |
| Georgia       | 109,770        | 112,623        | +2.6%    |
| (nonresident) |                |                |          |

The largest share of international visitor trips in Georgia, 1,147,498 (73.7%), were by land transport, followed by 390,020 (25.1%) by air transport. Trips by sea and rail were 8,172 (2.2%) and 10,551 (0.7%), respectively. The busiest border was Tbilisi International Airport, which saw 319,308 trips in fourth quarter of 2018, amounting to 20.5% of all trips to Georgia. This was followed by Tsiteli Khidi (the Azerbaijan border) at 18.1%, and Sadakhlo (the Armenian border) at 17.5%.

### Table 2: International Visitor Trips by Borders

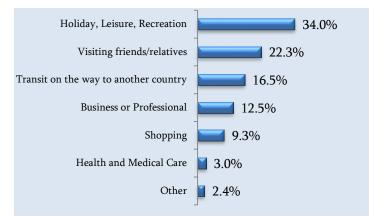
| Border Type | 2017:<br>IV Q. | 2018:<br>IV Q. | Change % |
|-------------|----------------|----------------|----------|
| Land        | 1,164,512      | 1,147,498      | -1.5%    |
| Air         | 300,347        | 390,020        | +29.9%   |
| Sea         | 7,993          | 8,172          | +2.2%    |
| Railway     | 7,874          | 10,551         | +34.0%   |

A total of 63.3% (984,718) trips included at least one over-night stay, which by definition is a tourist trip. 36.7% were day trips (571,523).

### What are the main purposes of international visitors?

International visitors most often travel for holiday, leisure or recreation purposes (34%). Other frequently observed visiting purposes include visiting friends or relatives (22.3%), transit (16.5%), business/professional trips (12.5%) and shopping (9.3%). Only 2.4% of visitors reported other purposes (Figure 3).

### Figure 3: Purpose of Visit

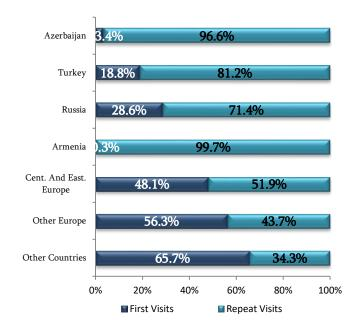


### What is the share of the first time visits?

Out of the total visits, 78.9% were repeat visits and 21.1% traveled to Georgia for the first time. Thus, Georgia had up to 328,404 new visits within the period covered.

Most of the neighboring country residents have traveled to Georgia before. The highest share of repeat visits was observed among the residents of Armenia (99.7%), Azerbaijan (96.6%), Turkey (81.2%) and Russia (71.4%). In contrast, for many Europeans or residents of other countries, it was their first visit to Georgia (Central and Eastern Europe – 48.1%; other Europe – 56.3%; other countries – 65.7%) (Figure 4).

### Figure 4: Visit Practice



# How long do they travel for?

Visitors' average duration of stay was 3.6 nights and varied by country of residence. Visitors from neighboring countries tended to stay for short periods except visitors from Russia, who spent on average 5.4 nights in Georgia (Table 3).

Duration of stay was high for visitors from Europe (Central and Eastern Europe-7.4 nights, Other Europe 7.3 nights) and other country (7.9 nights) categories.

### Table 3: Duration of Stay

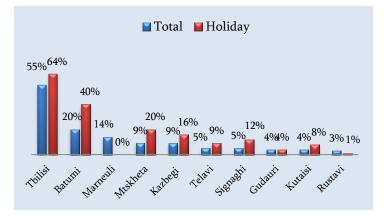
| Country of residence   | Average Overnights |
|------------------------|--------------------|
| Azerbaijan             | 2.2                |
| Turkey                 | 1.7                |
| Russia                 | 5.4                |
| Armenia                | 0.9                |
| Cent. And East. Europe | 7.4                |
| Other Europe           | 7.3                |
| Other Countries        | 7.9                |

### What cities and regions do international visitors visit?

3

More than half (55.4%) of international trips were made to the capital city of Georgia, followed by 20.1% trips to Batumi. Other destinations were less visited. Among them Marneuli was the most popular (13.7%). Some other widely visited destinations were the following: Mtskheta (8.5%), Kazbegi (8.5%), Telavi (4.6%), Signaghi (4.6%), Gudauri (3.6%), Kutaisi (3.5%) and Rustavi (3.4%) (Figure 5).

### Figure 5: Most Visited Destinations

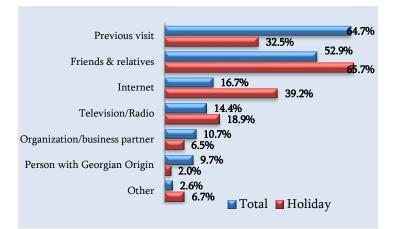


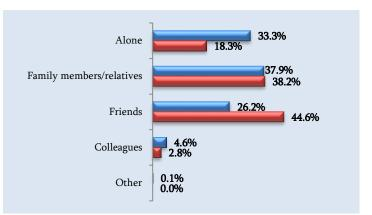
Most international trips on the regional level were made to the seaside region Adjara 20.2%, lower Kartli was next with 20.2% and Mtskheta-Mtianeti 16.5%. Other regions with significant number of visits were Kakheti 9.3%, Samtskhe-Javakheti 5.8% and Imereti and Inner Kartli 3.8%.

# What sources did international visitors use to find information?

Prior to traveling to Georgia, international visitors used various sources for obtaining information. 52.9% learned about the country from their friends or relatives, while 16.7% obtained information from the internet. More than a half of the visitors (64.7%) obtained information about the country from their previous visits. As expected, first time visitors used more information sources prior to the trip. "Friends and relatives" was most frequently applied information source 71.7%, while 52.5% obtained information on Georgia from the internet (Figure 6).

# Figure 6: Information Sources

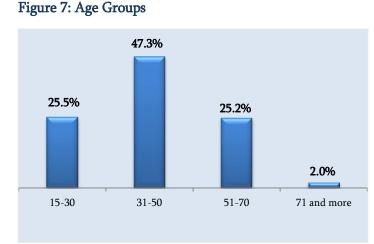




# What accommodation types do they use?

# What is the age and sex profile of international travelers?

The majority of the visitors surveyed were male (male -63.8%; female -36.2%). Visitors between 31-50 years old were the largest age group (47.3%) (Figure 7).

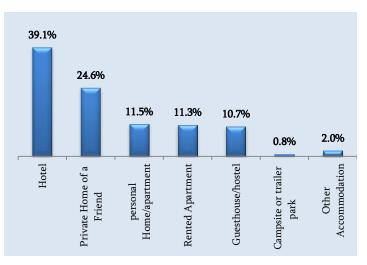


# Who do international visitors travel with?

33.3% of the international trips were made alone to Georgia, while others had at least one companion during the trip. A typical companion is a family member/relative (37.9%). Up to 26.2% of visitors were accompanied by friends (Figure 8).

Total nights spent by international visitors were 5,600,862. The most nights were spent in hotel 39.1%, while 24.6% of the nights were spent in friends and relatives house. Other types of accommodation are less utilized by international visitors (Figure 9).

### Figure 9: Accommodation



## Figure 8: Persons Accompanying on Trip

### How much do international travelers spend?

Total expenditure by international visitors during the estimation period was over 1,475 million GEL and the average expenditure per visit was GEL 947.6.

The largest shares of visitors' expenditure go on served food and drinks (26.7% of total expenses) and Accommodation (21.4% of total expenses). 17.4% of expenditure was made on shopping and only 16.1% was spent on Cultural and Entertainment Services. Detailed breakdown of expenditures is given below (Table 4).

### **Table 4: Expenditures**

| Expenditure Components                 | Total Expenditure GEL<br>(Thousand GEL) | Share of<br>Total<br>Expenditure |
|--|---|----------------------------------|
| Served Food and Drinks                 | 393,819.4                               | 26.7%                            |
| Accommodation                          | 315,304                                 | 21.4%                            |
| Shopping                               | 256,489.3                               | 17.4%                            |
| Cultural and<br>Entertainment Services | 238,076.4                               | 16.1%                            |
| Domestic Ground<br>Transportation      | 122,904.5                               | 8.3%                             |
| Other Expenditure                      | 148,041.4                               | 10.1%                            |

Visitors from "Other Countries" had the highest spending pattern and spend on average 2,200 GEL, followed by residents from "Other Europe" 1,795. Among the neighboring countries, the residents of Turkey had the highest average expenditure (1,172 GEL), while residents of Azerbaijan spent only 345 GEL on average, which is the lowest indicator (Table 5).

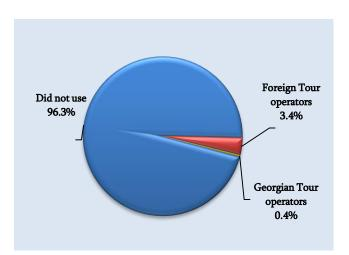
| Country Of Residence       | Average<br>Expenditure<br>(GEL) |
|----------------------------|---------------------------------|
| Azerbaijan                 | 345                             |
| Turkey                     | 1,172                           |
| Russia                     | 1,046                           |
| Armenia                    | 453                             |
| Central and Eastern Europe | 1,725                           |
| Other Europe               | 1,795                           |
| Other Countries            | 2,200                           |

### Table 5: Average Expenditures by Countries

### How many trips are part of tourist package?

Majority of international trips (96.3%) were conducted without utilizing tourist package. In total 182.2 million Gel was spent on tourist package expenditures in fourth quarter of 2018 (Figure 10).

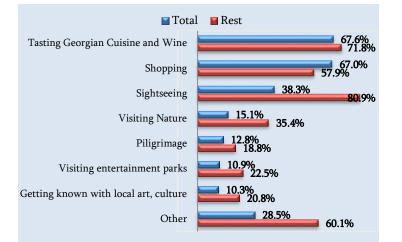
### Figure 10: Utilization of a Tourist Package



### What are the popular activities and attractions?

Among the activities undertaken by visitors were: tasting Georgian cuisine (67.6%), shopping (67%) and sightseeing, visiting cultural and historical heritage, museums (38.3%) (Figure 11).

### Figure 11: Activities

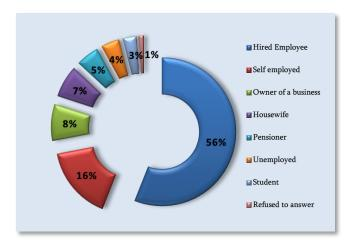


### How satisfied are international visitors?

With regard to general satisfaction, 51.6% was very satisfied with the visit, 36.8% was satisfied and only 0.4% did not answer the question.

### Who are international visitors by occupation?

Majority of international trips were conducted by hired employees (55.8%), followed by self-employed (without employed persons) 15.6% and Owners of a business (which employs others) visitors 8.2% (Figure 12).



### Figure 12: International Visits by Occupation

# Methodology

This report is based on the survey data provided by National Statistics Office of Georgia. The data was gathered via a survey using quantitative research techniques based on the recommendations of the United Nations World Tourism Organization.

Interviews were conducted with international visitors aged 15 years or older who were leaving Georgia. The interviews took place at the checkpoints of each type of border (land, airport, railway and port).

### Table 6: Sample Size by Borders

| Туре    | Border          | Sample Size |
|---------|-----------------|-------------|
| Airport | Airport Tbilisi | 1572        |
| Airport | Airport Batumi  | 240         |
| Airport | Airport Kutaisi | 300         |
| Land    | Sarpi           | 4392        |
| Land    | Vale            | 252         |
| Land    | Ninotsminda     | 432         |
| Land    | Sadakhlo        | 1488        |
| Land    | Tsiteli Khidi   | 1752        |
| Land    | Tsodna          | 504         |
| Land    | Kazbegi         | 1068        |

The document reports statistics of data gathered through 12,000 interviews. A stratified systematic sample method was applied to select respondents. The border checkpoint type was taken as a stratification variable. Data of border checkpoints was provided by ministry of internal affairs, information-analytical department. The final sampling unit was a resident of a foreign country aged 15 years and over. A brief description of the methodology is summarized below:

### Table 7: Description of Survey Methodology

| Survey method         | Quantitative research                         |
|-----------------------|---|
| Survey technique      | Face to face interviews                       |
| Survey areal          | Georgia                                       |
| Target group          | International visitors aged 15 years or older |
| Sample size           | 12,000 respondents                            |
| Duration of interview | 10-12 minutes                                 |

The data according to the country of residence is analyzed separately for neighboring countries – Turkey, Russia, Azerbaijan and Armenia. Other countries are grouped in three categories – Central and Eastern Europe, Other Europe and Other Countries.

In the category "Central and Eastern Europe" are grouped the following countries: Belarus, Bulgaria, Czech Republic, Estonia, Hungary, Kazakhstan, Kyrgyzstan, Latvia, Lithuania, Moldova, Poland, Romania, Slovakia, Tajikistan, Turkmenistan, Ukraine and Uzbekistan.



In the category "Other Europe" the following countries are grouped: Austria, Belgium, Croatia, Denmark, Finland, France, Germany, Greece, Ireland, Israel, Italy, Malta, Norway, Netherlands, Spain, Sweden, Switzerland and the United Kingdom.

Those counties that were not placed in any of the above mentioned groups, due to small samples, were consequently grouped as "Other" Countries.

This report was prepared by the Research and Planning Department of Georgian National Tourism Administration.

Tel: +995 322 43 69 99 (18 20)

E-mail: infostatistics@gnta.ge

Report is uploaded on the website of Georgian National Tourism Administration: www.gnta.ge